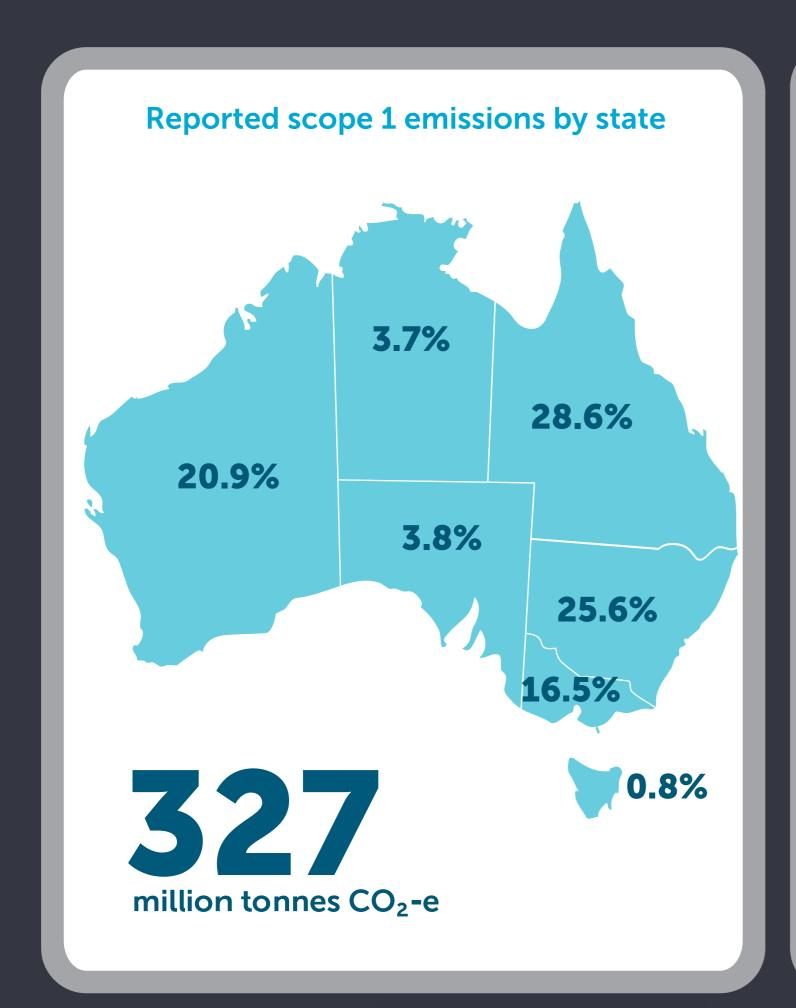
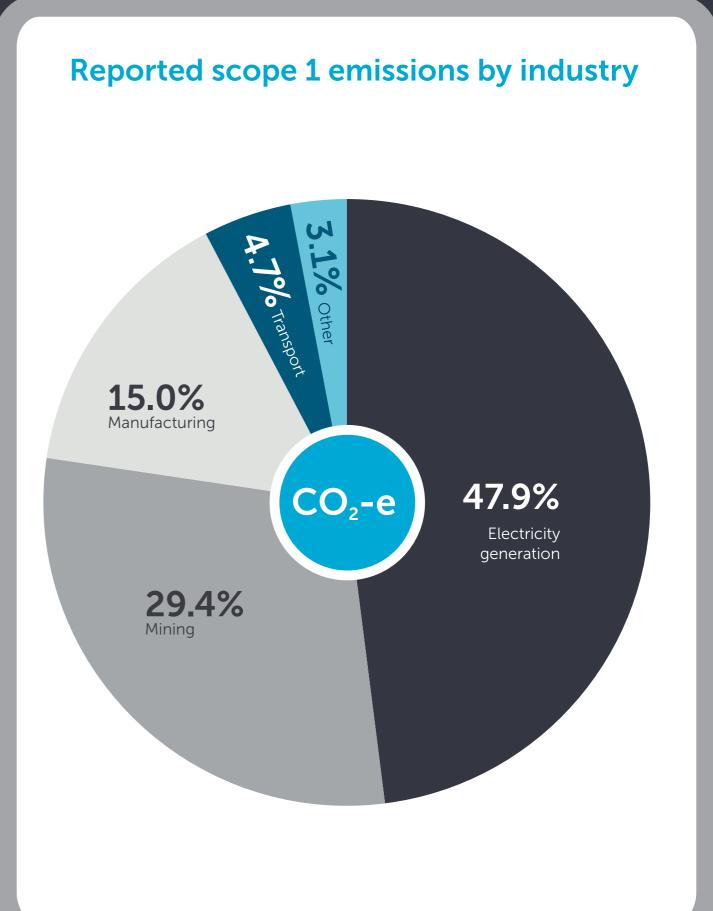
National Greenhouse and Energy Reporting 2019–20 HIGHLIGHTS





Scope 1 emissions from designated generation facilities

157
million tonnes CO₂-e

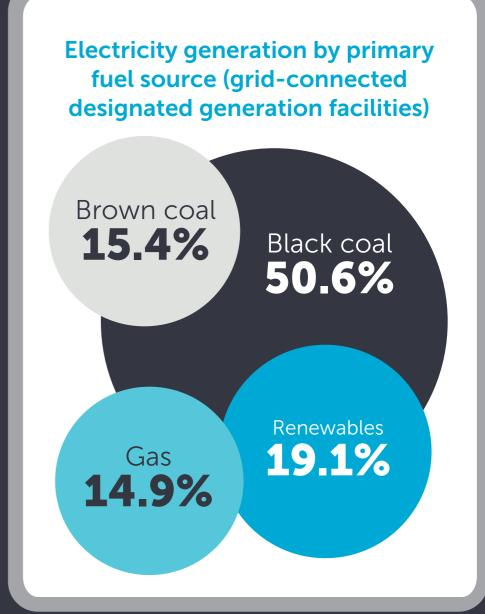
Reported emissions (million tonnes of CO₂-e)

327
scope 1

86
scope 2

Net energy consumption (petajoules)

3834



Australia's 10 highest emitters (scope 1)

			-
Emitters	•	AGL Energy Limited	42.2 million tonnes
	•	EnergyAustralia Holdings Limited	17.9 million tonnes
	•	Stanwell Corporation Limited	17.1 million tonnes
	3	Origin Energy Limited	16.0 million tonnes
	•	C S Energy Limited	13.2 million tonnes
	•	Pioneer Sail Holdings Pty Limited	11.7 million tonnes
	•	OzGen Holdings Australia Pty Ltd	10.8 million tonnes
		Chevron Australia Holdings Pty Ltd	10.2 million tonnes
	6	Woodside Petroleum Ltd.	9.2 million tonnes
	0	Inpex Holdings Australia Pty Ltd	7.6 million tonnes

